

Tarrant County CQM Committee

6/29/2023

Welcome and Introductions/	Kaitlin Lopez
Icebreaker	
Fishbone Diagrams	Kaitlyn Malec
Medication Updates	Kaitlin Lopez
CQM Plans, QIPs, and Performance	Kaitlin Lopez
Measures	
IHI Licensing	Kaitlyn Malec
Life QI Licensing	Kaitlyn Malec
Technical Assistance	Kaitlin Lopez
Announcements	All



How do you like your marshmallow roasted?



Fish bone Diagram: Learning Objectives



Discuss the benefits of constructing a Fishbone diagram to assess causes of a problem.



Identify the steps in constructing a Fishbone diagram.



Discuss how to successfully use a Fishbone diagram to identify and address causes.



Build a Fishbone diagram.

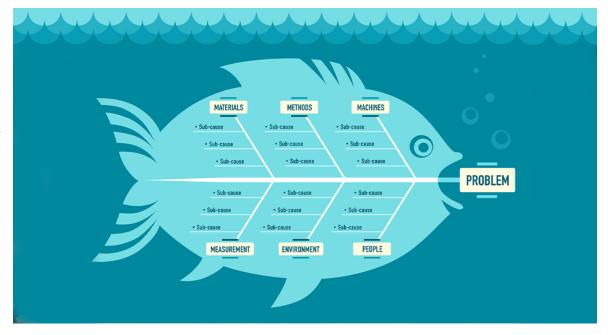




What is a Fishbone Diagram?

What is a Fishbone Diagram?

- Also known as the "Cause and Effect" Diagram or the "Ishikawa" Diagram
- Displays all the possible causes of a particular problem in a simple, easy to read visual.
- Captures the relationships between the potential causes and shows them in the chart.
- A great tool for solving complex problems where many factors have to be taken into consideration.






Benefits of a Fishbone Diagram

- Gives you a bigger picture and better understanding of the problem.
- Stimulates an in-depth analysis and evaluation because it allows you to explore possible causes in detail
- Boosts and frameworks brainstorming about the possible reasons to a problem.
- Stimulates in-depth discussion among team members about the problem.
- Helps in maintaining team focus.
- Identifies where a process isn't working.





Constructing a Fishbone Diagram

- 1. Establish what the problem (effect) is:
 - State in clear, concise terms, agreed by everyone
- 2. Write the problem (effect) on the head of the fish
 - Main causes and related causes are identified by the team under categories
 - Use standard categories that are related to the process (ex: People, Methods, Resources, Environment)

3. Brainstorm

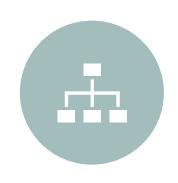
- Write down simple, recognizable processes that might be impacting the situation
- Continue to ask "why?"
 - When ideas run low, ask for "just one more" Check for logic, completeness and balance



Common Categories



People: Anyone involved with the process



Methods: How the process is performed and the specific requirements for doing it, such as systems, policies, procedures, rules and regulations



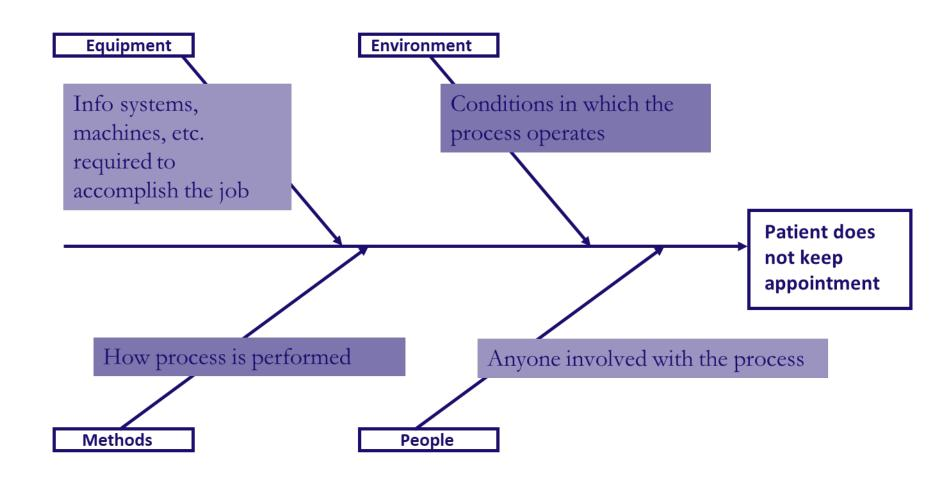
Equipment/Resources: Computers, tools, bus pass, car, childcare "etc."- things required to accomplish the job/task



Environment: The conditions, such as location, time, temperature, and culture in which the process operates

Note: These are examples of common categories and not an exhaustive list!

Visual Example

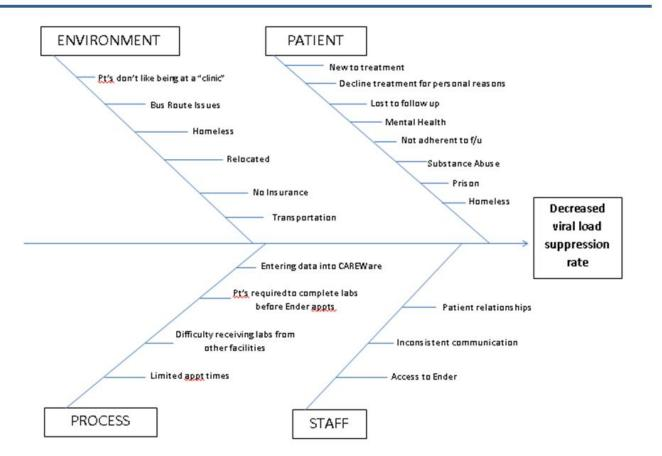




Completed Fishbone Example

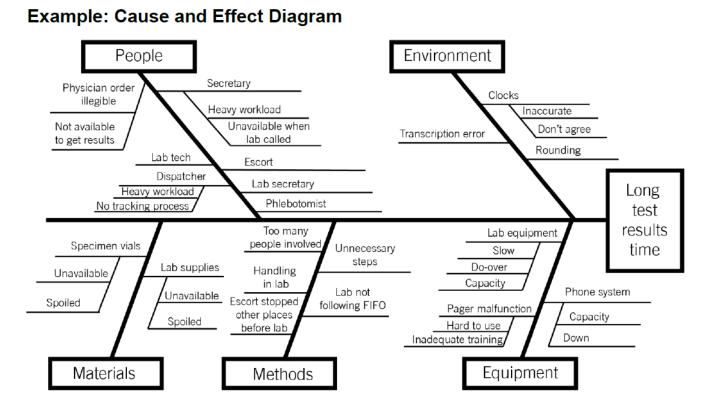


Barriers to Viral Load Suppression





Completed Fishbone Diagram Example

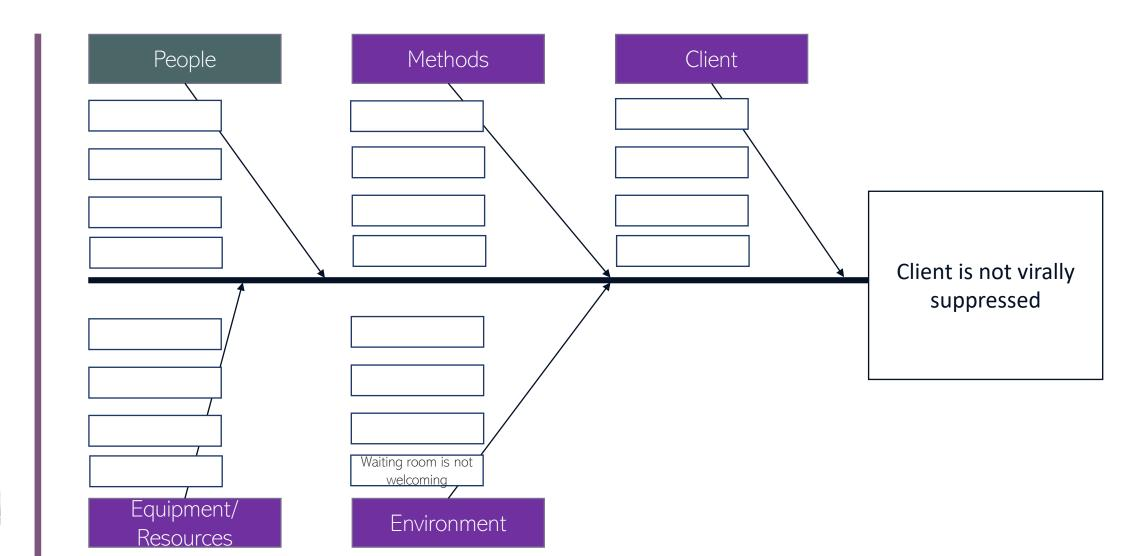






Let's Build Our Own!

Building A Fishbone Diagram





+

0

Additional QI Tools and Resources

• IHI Open School:

https://www.ihi.org/education/ihi-open-school

- Tons of videos and additional resources for QI
- Licenses available upon request
 - Email me for more info: krmalec@tarrantcounttx.gov

Target HIV/CQII:

https://targethiv.org/category/source/center-quality-improvement-and-innovation-cqii

- Miro: https://miro.com/app/dashboard/
- Tarrant County HIV Administrative Agency
 - Kaitlin Lopez: kmlopez@tarrantcounttx.gov
 - Kaitlyn Malec: krmalec@tarrantcountytx.gov



Texas Department of State Health Services

Medication Updates

The THMP formulary now includes the dosages and strengths listed below. These changes impact the THMP medications reinstated effective April 1, 2023.

Name Brand (Generic)	Strength/form	Maximum quantity/ number of days	Indications
Amlodipine	5 mg	90 tablets/90 days	Hypertension
Atorvastatin	10 mg, 20 mg, 40 mg	90 tablets/90 days	Statin
Hydrochlorothiazide (HCTZ)	25 mg	100 tablets/100 days	Hypertension
Lisinopril	5 mg, 10 mg, 20 mg	100 tablets/100 days	Hypertension
Metformin HCL	500 mg	200 tablets/100 days	Diabetes
Metoprolol Tartrate	50 mg, 100 mg	200 tablets/100 days	Hypertension
Trazadone	100 mg	200 tablets/100 days	Psychiatric
Duloxetine	30 mg	90 tablets/90 days	Psychiatric
Gabapentin	300 mg, 600 mg	400 tablets/100 days	Psychiatric
Sertraline	25 mg, 50 mg, 100 mg	100 tablets/100 days	Psychiatric

QM Plans, Projects, and Performance Measures



Run Date: 6/2/2023

HAB Clinical Performance Measures - Core

Measure	Numerator	Denominator	Percentage
HIV Viral Load Suppression	2,219	2,616	85%
Prescription of HIV Antiretroviral Therapy	1,945	2,616	74%
HIV Medical Visit Frequency	1,129	2,237	50%
Gap in HIV Medical Visits	556	2,215	25%
PCP Prophylaxis NQF #405	0	92	0%
Annual Retention in Care	1,822	2,616	70%

IHI Licensing

- With a large library of online courses, the IHI Open School is an easy and effective way for healthcare students and professionals from around the world and across disciplines to gain essential training and skills in quality improvement, patient safety, leadership, and other topics on their own time, at their own pace.
- Tarrant County AA is offering multiple licenses for each agency
- Email Kaitlyn Malec at krmalec@tarrantcountytx.gov to get access



Life QI

- Can be used for QIPs within your agency
 - Driver Diagrams
 - PDSAs
 - Measures/Charts
- Limited Licensing
- If you think a time member needs a license, email Kaitlyn Malec at krmalec@tarrantcountytx.gov



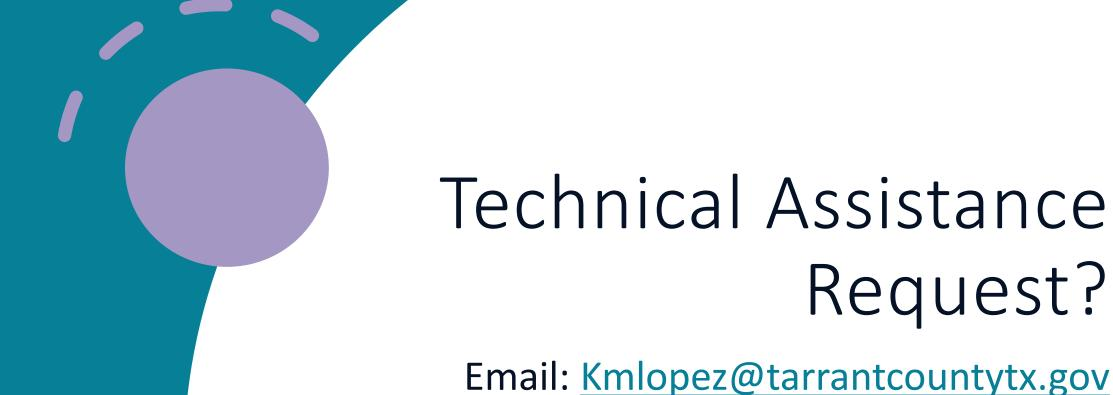
Clinical Quality Management

- Be prepared to share
 - Quality Improvement Projects
 - CAB
 - Patient Satisfaction
 - Performance Measures



Organizational & Telehealth Assessments







Thank you!