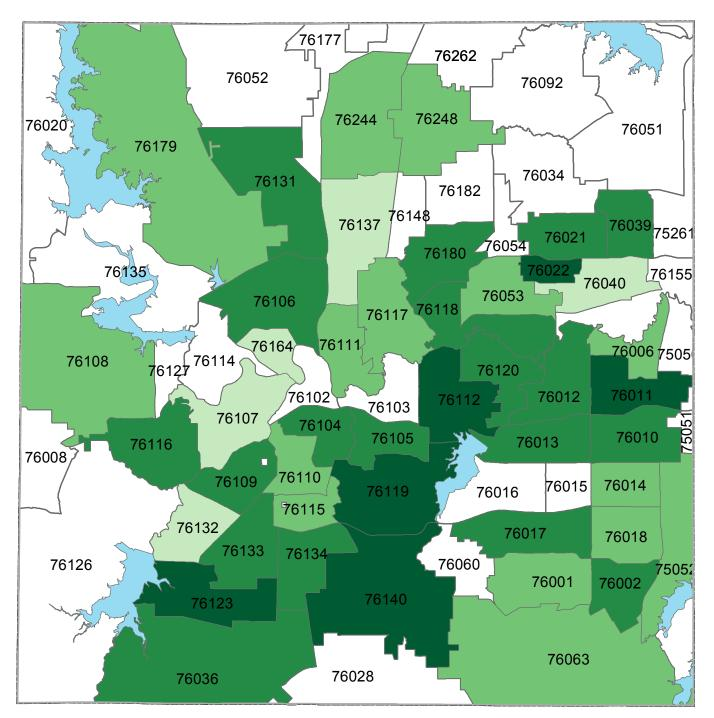
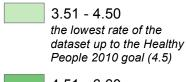
Infant Mortality by ZIP code Distribution, Tarrant County, 2007 - 2009

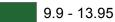


Rate per 1,000 live births



4.51 - 6.60 the national infant mortality rate (6.60)

6.71 - 9.89
between the national rate
and the Healthy Start
Community qualifying rate



the Healthy Start Community Qualifying Rate (1.5 times the national rate 2007 - 2009) and ends with the highest rate of the dataset

No Case

Water

these zipcodes may also have been suppressed if they had less than 5 deaths or less than 500 live births These data were prepared by Tarrant County Public Health for its use, and may be revised any time, without notification. Tarrant County Public Health does not guarantee the correctness or accuracy of any features on this map. Tarrant County assumes no responsibility in connection therewith. Said data should not be edited by anyone other than designated personnel, or through written approval by GIS Manager. These data are for informational purposes only and should not create liability on the part of Tarrant County Government, any officer and/or employees thereof.



8/24/2012

Source: Mortality Data from TDSHS